

VSP - 118

DATED: April 19, 1999 (S/M)

VENDOR SERVICE PUBLICATION

TO: All Piper Domestic and International Distributors, Authorized Piper Service Centers and publication

subscribers.

SUBJECT: Distribution of: TEXTRON LYCOMING SERVICE INSTRUCTION NO. 1267C, "PISTON PIN

PLUG USAGE".

MODELS AFFECTED:

SERIAL NUMBERS AFFECTED:

All Textron Lycoming Piston Engines with 5 1/8 inch Cylinder Bores

All Textron Lycoming Piston Engines with 5 1/8 inch Cylinder Bores

Note:

A guide to the "Model and Serial Number Affected" is listed on the next page. This should be used as a guide to determine applicability, however, if your serial number or model is not listed here, and you have an engine with 5 1/8 inch cylinder bore, consult with Textron Lycoming using the model and serial number of the engine.

COMPLIANCE TIME: In accordance with the attached TEXTRON LYCOMING Service Instruction SI 1267C, "Piston Pin Plug Usage". *Check the attached publication for compliance time*.

<u>PURPOSE</u>: To provide distribution of TEXTRON LYCOMING Service Instruction SI 1267C, "Piston Pin Plug Usage".

Effectivity Reference Guide

MODELS AFFECTED:

PA-18/18-150 Super Cub

PA-18-150 Super Cub

PA-20 Pacer

PA-22-125/135 Tripacer

PA-22-108 Colt PA-23 Apache PA-23 235 Aztec PA-23-250 Aztec

PA-24-180/250 Comanche PA-24-260 Comanche PA-24-400 Comanche PA-28-140 Cherokee

PA-28-150/160/180 Cherokee

PA-28-151 Warrior PA-28-161 Warrior II

PA-28-161 Warrior III

PA-28-161 Cadet PA-28-181 Archer II

PA-28-181 Archer III

PA-28-235 Cherokee PA-28-236 Dakota

PA-28R-180 Arrow PA-28R-200 Arrow/Arrow II PA-28R-201 Arrow III PA-28R-201 Arrow

PA-28RT-201 Arrow IV PA-30-Twin Comanche PA-31/300/325 Navajo/Navajo CR

PA-31-350 Chieftain

PA-31-350 T1020 PA-32-260 Cherokee Six PA-32-300 Cherokee Six PA-32-301 Saratoga

PA-32RT-300T Turbo Lance II PA-32R-300 Lance PA-32RT-300 Lance II PA-32R-301 Saratoga SP

PA-32R-301 Saratoga II HP

PA-32R-301T Turbo Saratoga SP

PA-32R-301T Saratoga II TC PA-34-200 Seneca PA-38-112 Tomahawk PA-39-Twin Comanche PA-44-180 Seminole

PA-44-180T Seminole PA-46-350P Malibu Mirage

SERIAL NUMBERS AFFECTED:

18-1 through 18-9004

18-7309016 through 18-8309025

1809001 through 1809113

20-1 through 20-1121

22-1 through 22-2424

22-8000 through 22-9848

23-1 through 23-2046

27-505 through 27-622

27-1 through 27-4866

27-7304917 through 27-8154030

24-1 through 24-3687

24-3642, 24-4000 through 24-5028

26-2 through 26-148

28-20000 through 28-7725290

28-1 through 28-7505259 & 28-E13

28-7415001 through 28-7715314

28-7716002 through 28-8616057

2816001 through 2816109

2816110 through 2816119,

2842001 and up

2841001 through 2841365

28-7690001 through 28-8690056

2890001 through 2890205

2890206 through 2890231

2843001 and up

28-10001 through 28-7710089 & 28-E11

28-7911001 through 28-8611008

2811001 through 2811050

28R-30001 through 28R-7130013

28R-35001 through 28R-7635545

28R-7737001 through 28R-7837319

2837001 through 2837061

2844001 and up

28R-7918001 through 28R-8218026

30-1 through 30-2000

31-2 through 31-861

31-7300901 through 31-8312019

31-5001 through 31-5004

31-7305005 through 31-8452021

31-8253001 through 31-8553002

32-1 through 32-7800008

32-40000 through 32-7940290

32-8006001 through 32-8606023

3206001 through 3206088

32R-7787001 through 32R-7987126

32R-7680001 through 32R-7880068

32R-7885001 through 32R-7985105

32R-8013001 through 32R-8613006

3213001 through 3213041

3213029, 3213042 through 3213103

3246001 and up

32R-8029001 through 32R-8629006

3229001 through 3229003

3257001 and up

34-7250001 through 34-7450220

38-78A0002 through 38-82A0124

39-1 through 39-155

44-7995001 through 44-8195026, 4495001

through 4495013, 4496001 through 4496020,

44-8107001 through 44-8207020

4622001 through 4622200, 4636001 and up

TEXTRON Lycoming

652 Oliver Street Williamsport, PA 17701 U.S.A. 570/323-6181

DATE:

February 26, 1999

SERVICE INSTRUCTION

> Service Instruction No. 1267C (Supersedes Service Instruction No. 1267B) Engineering Aspects are FAA Approved

SUBJECT:

Piston Pin Plug Usage

MODELS AFFECTED:

All Textron Lycoming engines with 5-1/8 inch cylinder bore: O-320; IO-320; O-340, O, IO, HO, LO, LIO, AIO, HIO, TIO, VO and IVO-360; GO, VO and TVO-435; GO, GSO, IGSO-480; O, IO, VO, TIO, TVO, TIVO and IGSO-540; TIO and TIGO-541; IO-720.

TIME OF COMPLIANCE:

Any time piston pin plugs are replaced.

There are three different piston pin plugs currently used in the above mentioned models of Textron Lycoming aircraft engines. The various plugs fit interchangeably; however, both plugs in a cylinder must be of the same part number. To preclude the possibility of mixing two different plugs in a cylinder and to simplify plug replacement, at the next piston pin plug replacement, plug P/N LW-11775 should be replaced with P/N 72198. In a complete engine piston pin plug replacement, all plugs should be replaced with P/N 72198. See the illustrations for allowable replacements.

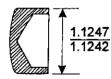
NOTE

Although piston pin P/N LW-14077* was designed to accommodate the P/N LW-11775 plug, P/N 60828 and P/N 72198 plugs may be used with P/N LW-14077 pins. Follow the replacement applications listed below.

Piston pin plug replacement is mandatory during engine overhaul and care should be exercised to be sure the clearance between the plug and piston is not excessive; normal fit is .0002L/.0015L, service maximum .0025L.

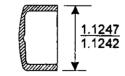
CAUTION

Both pin plugs in a cylinder must be of the same part numbers and must be replaced in accordance with the illustrated applications. Coat thrust face of plugs with Texaco Tuban 140 or other prelubricant before assembly. See latest edition of Service Instruction No. 1059 for approved lubricants.



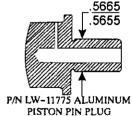
P/N 60828 ALUMINUM PISTON PIN PLUG

In individual cylinders, replace both with P/N 60828 Piston Pin Plugs. In complete engine, replace all with P/N 72198.



P/N 72198 ALUMINUM BRONZE PISTON PIN PLUG

Replace both plugs in cylinder with P/N 72198 Piston Pin Plug.



Remove from service. Replace both pin plugs in cylinder with Piston Pin Plug P/N 72198.

Chart Showing Section Thru Piston Pin Plugs



NOTE

For O-320-E2A, when piston pin P/N LW-14077 is installed, a logbook entry is required.

NOTE: Revision "C" removes P/N LW-11775 piston pin plug from service.

^{* -} Piston pins P/N's 69650, LW-12383, LW-13444 and LW-13446 are all superseded by piston pins P/N LW-14077 and LW-14078; see latest edition of Service Instruction No. 1340 for parts information.